MERCEDES-BENZ
METRIS
2024





# UPFIT GUIDE





# HELPING MOBILE TECHNICIANS WORK MORE EFFECTIVELY BY PROVIDING ORGANIZED STORAGE SOLUTIONS

# AT RANGER DESIGN, WE BELIEVE MORE IS POSSIBLE.

We believe work vehicles and the technicians that drive them can become more organized, more efficient, more productive and more profitable. At Ranger Design we're committed to bringing you the products and services that make that possible.

More means helping you choose the right work van for your application, as well as giving you engineering support and expert advice to help design the most efficient work space in your new vehicle. More also means getting that new van outfitted and on the road faster, so you can start using it for the reason you bought it.

We're committed to bringing you more, because we believe more is possible.





















## **Large Distributor Network Across the Continent**

Buy

Ranger Design Quickship service is available through your local distributor. rangerdesign.com/find-distributor

**Lead Time** 

Quickship orders placed before 1PM EST, will ship from our factory in the next business day.



All products with this symbol are available on Quickship

# HOW TO USE THE LAYOUT GUIDE

#### **INSIDE ROOF HEIGHT**

To determine the maximum shelf height that can be used in the van.

#### PARTITION DEPTH

This indicates the space taken up by our partition for this vehicle. Please note that this measurement is determined by the partition that encroaches the most. Some partitions may take up less space. Take note that this measurement may not necessarily be on the floor.

#### DOOR OPENING 1

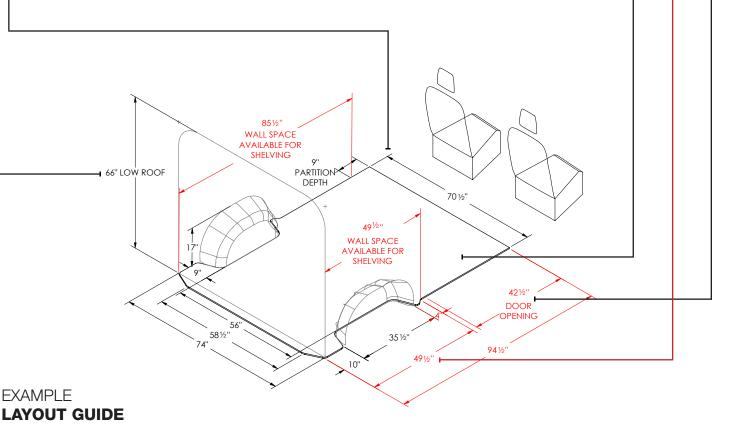
To determine where shelving will land in relation to the door opening. Use this measurement to determine the space available for drawer units.

#### **DIMENSIONS IN RED**

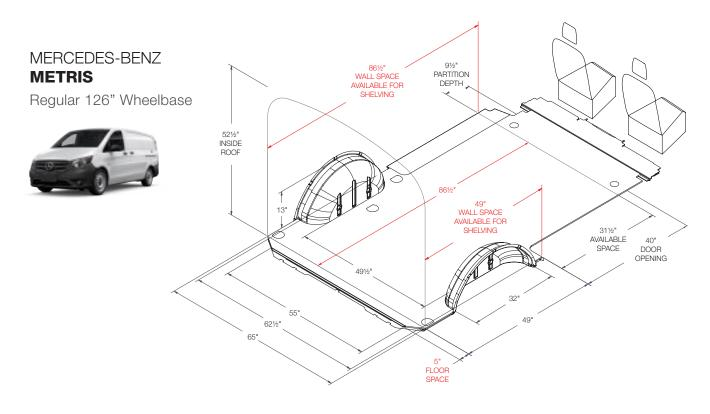
These dimensions indicate unique measurements for each wheelbase. Use red dimensions to determine the exact wheelbase of your van.

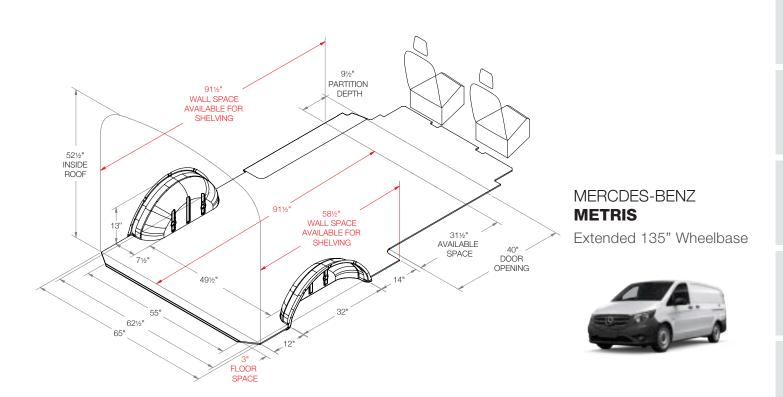
#### FLOOR SPACE 1

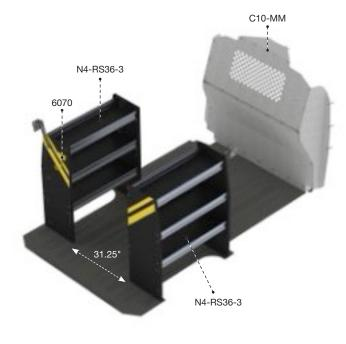
This area is usable floor space but due to curvature of the van there may not be the same available area at the roof. Please measure actual van for specific measurement at roof.



### **GETTING STARTED**







#### **MMR-10** CONTRACTOR

Steel

164 lbs

126", 135"

Standard

(1)

3.2 hrs

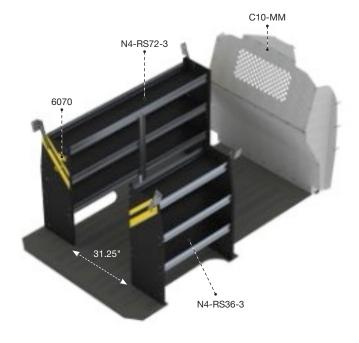
Yes

Qty	Part #	Description
1	6070	6" Hook, 3" opening, painted
1	C10-MM	Contoured steel partition with perforated window
2	N4-RS36-3	Steel shelving units, 14" D $\times$ 36" W $\times$ 46.5" H

The Base package is designed to fit in a Metris with dual sliding doors.







#### **MML-10** CONTRACTOR

Steel 189 lbs

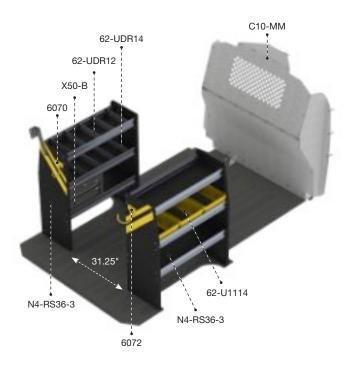
( 126", 135"

Standard

3.3 hrs

Yes

Qty	Part #	Description
1	6070	6" Hook, 3" opening, painted
1	C10-MM	Contoured steel partition with perforated window
1	N4-RS36-3	Steel shelving unit, 14" D × 36" W × 46.5" H
1	N4-RS72-3	Steel shelving unit, 14" D × 72" W × 46.5" H



## **MMR-16**

Steel

203 lbs

126", 135"

Standard

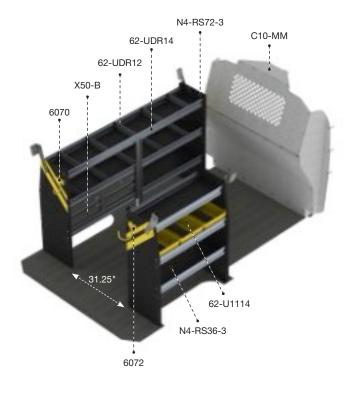
(3)

3.7 hrs

Yes

Qty	Part #	Description
1	6070	6" Hook, 3" opening, painted
1	6072	8" Swivel hook, 4" opening, painted
3	62-U1114	14" Deep plastic bin
1	62-UDR12	Set of 5 dividers for a 12" shelf
1	62-UDR14	Set of 5 dividers for a 14" shelf
1	C10-MM	Contoured steel partition with perforated window
2	N4-RS36-3	Steel shelving units, 14" D × 36" W × 44.5" H
1	X50-B	Compact 2-drawer unit
1	X50-B	Compact 2-drawer unit

The Base package is designed to fit in a Metris with dual sliding doors.



#### **MML-16** SERVICE

Steel

254 lbs

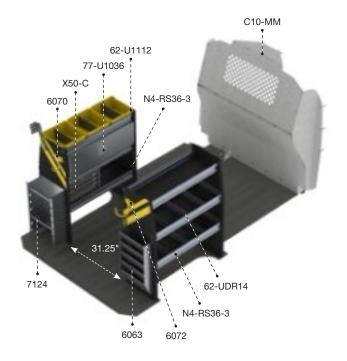
126", 135"

Standard

4.1 hrs

Yes

Qty	Part #	Description
1	6070	6" Hook, 3" opening, painted
1	6072	8" Swivel hook, 4" opening, painted
3	62-U1114	14" Deep plastic bin
1	62-UDR12	Set of 5 dividers for a 12" shelf
1	62-UDR14	Set of 5 dividers for a 14" shelf
1	C10-MM	Contoured steel partition with perforated window
1	N4-RS36-3	Steel shelving unit, 14" D $\times$ 36" W $\times$ 44.5" H
1	N4-RS72-3	Steel shelving unit, 14" D × 72" W × 44.5" H
2	X50-B	Compact 2-drawer unit



## **ELECTRICAL**

Steel

126", 135"

Standard

229 lbs

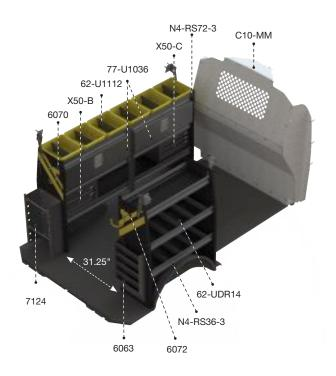
(1)

4.9 hrs

Yes

Qty	Part #	Description
1	6063	Paper holder, extra deep, 5 slots
1	6070	6" Hook, 3" opening, painted
1	6072	8" Swivel hook, 4" opening, painted
3	62-U1112	12" Deep plastic bin
2	62-UDR14	Set of 5 dividers for a 14" shelf
1	7124	Reel holder with two 5/8" diameter rods
1	77-U1036	Adjustable shelving door unit - 33" W - for 36" & 72" shelves
1	C10-MM	Contoured steel partition with perforated window
2	N4-RS36-3	Steel shelving units, 14" D $\times$ 36" W $\times$ 46.5" H
1	X50-C	Compact 3-drawer unit

The Base package is designed to fit in a Metris with dual sliding doors.



## **ELECTRICAL**

Steel

293 lbs

126", 135"


5.8 hrs

Standard

Yes

Qty	Part #	Description
1	6063	Paper holder, extra deep, 5 slots
1	6070	6" Hook, 3" opening, painted
1	6072	8" Swivel hook, 4" opening, painted
6	62-U1112	12" Deep plastic bin
2	62-UDR14	Set of 5 dividers for a 14" shelf
1	7124	Reel holder with two 5/8" diameter rods
2	77-U1036	Adjustable shelving door unit - 33" W - for 36" $\&72$ " shelves
1	C10-MM	Contoured steel partition with perforated window
1	N4-RS36-3	Steel shelving unit, 14" D $\times$ 36" W $\times$ 44.5" H
1	N4-RS72-3	Steel shelving unit, 14" D $\times$ 72" W $\times$ 44.5" H
1	X50-B	Compact 2-drawer unit
1	X50-C	Compact 3-drawer unit






8" Swivel hook, 4" opening, painted



**62-UDR14**Set of 5 dividers for a 14" shelf



**77-U1036**Adjustable shelving door units



## **MMR-12**

Steel

246 lbs

**(**  126", 135"


(3) 5.2 hrs

Standard



Qty	Part #	Description
1	C4-BA13-3	3 Tier refrigerant rack for large bottles
1	6063	Paper holder, extra deep, 5 slots
1	6070	6" Hook, 3" opening, painted
1	6072	8" Swivel hook, 4" opening, painted
1	6088	Large aluminum bottle holder, with two black nylon straps
3	62-U1112	12" deep plastic bin
2	62-UDR14	Set of 5 dividers for a 14" Shelf
1	77-U1036	Adjustable shelving door unit - 33" W - for 36" & 72" shelves
1	C10-MM	Contoured steel partition with perforated window
2	N4-RS36-3	Steel shelving units, 14" D $\times$ 36" W $\times$ 44.5" H
1	X50-B	2 Drawer Cabinet

The Base package is designed to fit in a Metris with dual sliding doors.



## MML-12 HVAC

Steel

303 lbs

(1)

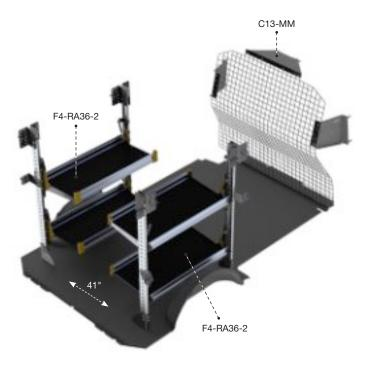
(<del>=</del>) 126", 135"

5.6 hrs

Standard

Yes

Qty	Part #	Description
1	C4-BA13-3	3 Tier refrigerant rack for large bottles
1	6063	Paper holder, extra deep, 5 slots
1	6070	6" Hook, 3" opening, painted
1	6072	8" Swivel hook, 4" opening, painted
1	6088	Large aluminum bottle holder, with two black nylon straps
6	62-U1112	12" deep plastic bin
2	62-UDR14	Set of 5 dividers for a 14" Shelf
1	77-U1036	Adjustable shelving door unit - 33" W - for 36" $\&72$ " shelves
1	C10-MM	Contoured steel partition with perforated window
1	N4-RS36-3	Steel shelving unit, 14" D $\times$ 36" W $\times$ 44.5" H
1	N4-RS72-3	Steel shelving unit, 14" D $\times$ 72" W $\times$ 44.5" H
2	X50-B	2 Drawer Cabinet



## MMR-19 DELIVERY

Aluminum

126", 135"

Standard

 $\Diamond$ 

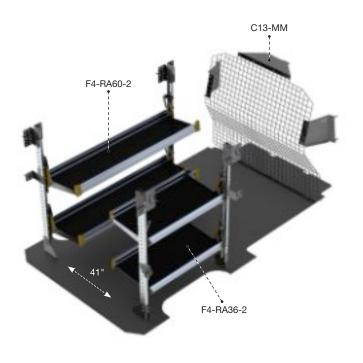
159 lbs

(3) 4.4 hrs

Yes

Qty	Part #	Description
1	C13-MM	Wire mesh partition
2	F4-RA36-2	Fold-away unit, 2 levels, 22" D × 36" W × 47" H

The Base package is designed to fit in a Metris with dual sliding doors.



## MML-19 DELIVERY

Aluminum

**(=>)** 126", 135"

Standard

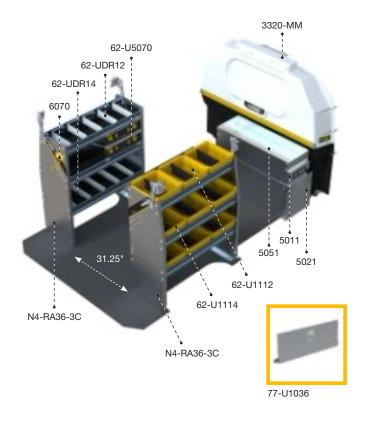
♦

171 lbs

4.4 hrs

Yes

Qty	Part #	Description
1	C13-MM	Wire mesh partition
1	F4-RA60-2	Fold-away unit, 2 levels, 22" D × 60" W × 47" H
1	F4-RA36-2	Fold-away unit, 2 levels, 22" D × 36" W × 47" H



## MMR-27

Aluminum

126", 135"

Standard

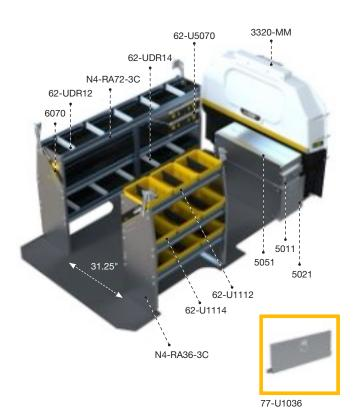
253 lbs

6.2 hrs

Yes

Qty	Part #	Description
1	3320-MM	Max view contoured safety partition
1	5011	Partslider 36" D
1	5021	Tool drawer 36" D × 14" W × 16" H
1	5051	Top edge
2	62-U5070	Partskeeper carry case with holder
1	6070	6" Hook, 3" opening, painted
3	62-U1112	14" Deep plastic bin
6	62-U1114	14" Deep plastic bin
1	62-UDR12	Set of 5 dividers for a 12" shelf
1	62-UDR14	Set of 5 dividers for a 14" shelf
1	77-U1036	Adjustable shelving door unit - 33" W - for 36" & 72" shelves
2	N4-RA36-3C	Composite Aluminum shelving units, 14" D × 36" W × 44.5" H

The Base package is designed to fit in a Metris with dual sliding doors.



## MML-27 ALUMINUM

Aluminum

126", 135"

Standard

270 lbs

6.3 hrs

Yes

Qty	Part #	Description
1	3320-MM	Max view contoured safety partition
1	5011	Partslider 36" D
1	5021	Tool drawer 36" D × 14" W × 16" H
1	5051	Top edge
2	62-U5070	Partskeeper carry case with holder
1	6070	6" Hook, 3" opening, painted
3	62-U1112	12" Deep plastic bin
6	62-U1114	14" Deep plastic bin
1	62-UDR12	Set of 5 dividers for a 12" shelf
1	62-UDR14	Set of 5 dividers for a 14" shelf
1	77-U1036	Adjustable shelving door unit - 33" W - for 36" & 72" shelves
1	N4-RA36-3C	Composite Aluminum shelving unit, 14" D $\times$ 36" W $\times$ 44.5" H
1	N4-RA72-3C	Composite Aluminum shelving unit, 14" D × 72" W × 44.5" H





N4-RA36-3C

Composite Aluminum shelving unit



14" Deep plastic bins with cross dividers



**3320-MM**Max View contoured safety partition

## **DRAWERS**

Increase storage and organization with Ranger Design's line of drawer units.



5010

Partslider drawer



#### 5020

Tool drawer 48"D x 14"W x 16"H



#### 5048

Top edge, for 5010 Partslider



DRAWERS

# STORAGE UNITS

## **STORAGE UNITS**

Ergonomic storage solutions for the cargo space in your vehicle.



**62-U5070**Partskeeper carry case with holder



**62-U5074**Partskeeper floor mount cabinet with 4 carry cases



C2-PA18-4
Aluminum Partskeeper cabinet with 4 carry cases



C4-PA18-8
Aluminum Partskeeper cabinet with 8 carry cases



N4-PS20-8 Steel Partskeeper cabinet with 8 carry cases




Locker with top shelf, (Comes with 2 hooks)





**S2-WA48-1**Workbench, with hardwood top, one end panel, drawer cabinet not included



Partskeeper carry case with 8 removable yellow bins

S2-WA48-0

Workbench, with hardwood top, one end panel, drawer cabinet not included

Compatible cabinet: 5067-6

## **ACCESSORIES**

Choose the finishing details to tailor the upfit to your specific needs.

#### CARGO HOLDERS

Increase organization by giving a specific spot to store your equipment. Instead of being loose on the floor, your reels, cans etc. can be secured within easy reach from the door.



**7124**Reel Holder with two 5/8" diameter rods



Hard Hat Holder, painted wire



Paper Holder, extra deep, 5 slots



Can Holder

# STORAGE HOOKS

Keep frequently used items such as hats, vests and extension cords hanging within easy reach while on the road.



6" Hook, 3" opening, painted



Triple 6" Hook, 3" opening, painted



**6073**Large aluminum movable Hook, 6.5" opening

# ACCESSORIES

## **FLETTNER**

#### **VENT**

Guard yourself against smells or vapours that may build up in the cargo area. The Flettner vent is a simple way to stay healthy while on the job.



**6050** Flettner vent, rotary design

## **SEAT COVERS**

Protect your vehicle seats with a set of water & stain-resistant seat covers that will keep your cab looking clean and new. There is also no interference with factory seat functions including heating, cooling or airbag deployment.



Seat Cover Set



#### LED LIGHTING

Keeps the cargo space bright, making visibility easy, no matter what time of day or night. Eliminate any chance of injury when searching through your tools in the dark.



6092-42

Universal LED light kit for vans (12V DC / 1200 Lm / 10W)

#### GRAB HANDLE

It is always useful to have something to hold onto when climbing into your van. Grab handles can also be used to tie down extra cargo during transport.




6093-27

Large grab handle

# WINDOW GRILLS

Protect your van against theft and prevent damage to the van during loading or unloading, with Ranger Design's window grills.



#### 6126

Set of 2 rear window grills

## SCAN AND VISIT OUR WEBSITE TO VIEW MORE ACCESSORIES





## **LADDER RACKS**

Increase the efficiency, cargo space and safety with the right roof rack for the job.



Cargo Rack

Aluminum			
PART	$\overline{\triangleright}$	<b>₹</b>	Ħ
1605-MM	126", 135	Standard	-
1605-MM3 - Bar	126", 135	Standard	-



Combination Rack - 2 bar

Aluminum			
PART	$\overline{\triangleright}$	<b>₹</b>	Ħ
1625-MM	126", 136"	Standard	28 ft




Double Clamp Rack

Aluminum					
PART	$\bigcirc$	<b>₹</b>	Ħ		
1630-MM	126", 135	Standard	28 ft		
1630-MM3 - 3 Bar	126", 135	Standard	28 ft		



Max Rack Low Roof

Aluminum			
PART	<b>€</b> >	<b>₹</b>	
1840-MM	126", 135	Standard	28 ft
1850-MM - 2 Bar	126", 135	Standard	28 ft
1850-MM3 - 3 Bar	126", 135	Standard	28 ft



## **TURN-KEY FLEET SERVICES**



#### **Ship Through or Local Installation Across** North America for all Types of Cargo Vans

We are pleased to offer an efficient, personalized service to answer all questions regarding:

#### 1. Analysis

- > Cargo Needs Analysis
- > Custom 3D CAD Layouts
- > Hands-on Equipment Demo

#### 2. Testing

- > Test Fitting
- > Pilot Build and Review
- > Package Optimization based on Technician Feedback

#### 3. Delivery

- > Delivery, Production, Installation Planning and Scheduling
- > Vehicle Status Tracking

#### 4. Service

- > Dedicated Fleet Account Management Team
- > Distributor Service Support Network
- Live Customer Service



# MAXIMIZE CARGO CAPACITY & VEHICLE PERFORMANCE WITH ORGANIZED STORAGE SYSTEMS

When you want the perfect upfit solution for your work vehicle, turn to Ranger Design. Crash-tested for toughness, Ranger Design's shelving and upfits will take whatever abuse you can dish out. Their unsurpassed craftsmanship, combined with ideal fit and finish, provide a quiet ride with no rattles.



#### **CONTACT US**

cs@rangerdesign.com 1-800-565-5321

rangerdesign.com









